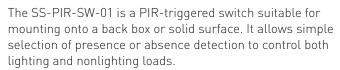


# Surface-Mount PIR Switching Sensor (SS-PIR-SW-01)

freedom in lighting



Configurable for any room occupancy style, it switches on the connected load if the area is occupied and the illuminance is lower than the specified level (with the photocell activated).

Similarly, it switches off the load if the area is unoccupied for the set time

In absence mode, the unit can also be operated from a mains-rated retractive wall switch.

The SS-PIR-SW-01 has the following main elements:

- A mode selector with the following options:
  - Presence: auto on, auto off
  - · Absence: manual on, auto off
- An illuminance threshold adjuster (10 lx to 1000 lx)
- A time adjuster (up to 40 min).

By setting the illuminance threshold adjuster to the maximum point, the unit is also suitable for nonlighting loads.

# **Key Features**

- Easily selectable presence or absence detection.
- Provides load control in response to changes in room occupancy and illuminance.
- Simple out-of-the-box operation.
- Energy saving.

# **Operation**

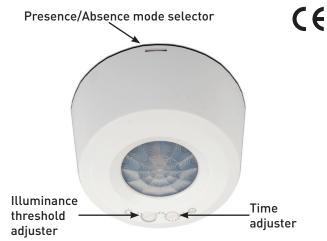
## Presence Mode (Default Mode)

Out of the box, the time-out adjuster is set to 10 s, and the illuminance threshold adjuster is set to maximum (photocell inactive). With the illuminance threshold adjuster set to maximum, the sensor will always switch on the connected load when movement is detected. There are nine time periods available from the time-out adjuster (from 10 s to 40 min).

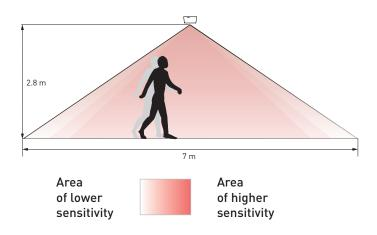
Multiple sensors can be connected to the same load in order to extend the detection zone (see 'Multiple sensors' on page 2).

#### Absence Mode


With the mode selector set to absence detection mode, pressing a retractive switch connected to the sensor will switch on the connected load. Then, if no presence is detected for the selected time period, or if the retractive switch is pressed shortly, the load will be switched off.



# **Detection Pattern**



# Illuminance and Time Settings





16.1

Technical Data

Freedom in lighting

## Electrical data

**External power:** Terminal block

Wire section: 0.5 mm<sup>2</sup> – 2.5 mm<sup>2</sup> solid or stranded

Cable rating: All cables must be mains rated.

Mains supply: 230 VAC, 50 Hz

**Loads** 6 A resistive (e.g. heater)

4 A incandescent

3 A fluorescent ballast / LED

driver

1 A inductive (e.g. fan/motor) Mains LED lamps: Equivalent to 1000 W halogen light output Min. load: 2 W resistive,

suitable for most energy saving lamps, LEDs and emergency

fittings.

External protection: 6 A maximum (MCB or fuse)
Illuminance: 10 lx to 1000 lx, or photocell

inactive.

**Sensors** 

Presence detector: PIR (Passive InfraRed)

**Detection range** 360° with up to 7 m diameter

when mounted at a 2.8 m

ceiling height

Time: 10 s to 40 min

Mechanical data

**Mounting hole diameter:** 50 mm **Diameter:** 86 mm

Material (casing): Flame-retardant polycarbonate

Finish / Colour: Matt / White RAL9003

**Weight:** 102 g **IP code:** IP20

Operating conditions

Ambient temperature: +10 °C to +35 °C

Note: The temperature

difference between the detection target and the background must

be at least 4 °C.

Relative humidity: Max. 90 %, noncondensing

Storage temperature:  $-10 \, ^{\circ}\text{C}$  to  $+70 \, ^{\circ}\text{C}$ 

**Conformity and standards** 

**EMC emission:** EN60669-2-1:2004 inc A12:2010

**EMC immunity:** EN60669-2-1:2004 inc A12:2010 **Safety:** EN60669-2-1:2004 inc A12:2010

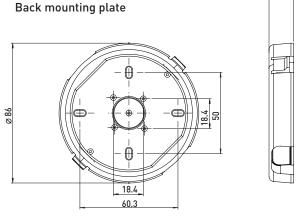
**Environment:** Complies with WEEE and RoHS

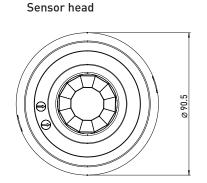
directives.

**Version information** 

Hardware version: Rev. 1

# Dimensions (mm)

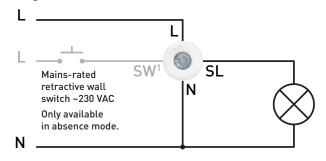






# **Connections**

## Single sensor



L: Live in N: Neutral in

SW1: Switch input (only in absence mode)

SL: Switched live

# Multiple sensors

(Presence detection mode only)

